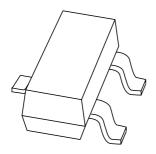
# **DISCRETE SEMICONDUCTORS**

# DATA SHEET



# PMBTA42 NPN high-voltage transistor

Product specification Supersedes data of 1999 Apr 22 2004 Jan 22





# **NPN** high-voltage transistor

# PMBTA42

### **FEATURES**

• Low current (max. 100 mA)

• High voltage (max. 300 V).

# **APPLICATIONS**

• Telephony and professional communication equipment.

### **DESCRIPTION**

NPN high-voltage transistor in a SOT23 plastic package. PNP complement: PMBTA92.

### **MARKING**

TYPE NUMBER	MARKING CODE(1)		
PMBTA42	*1D		

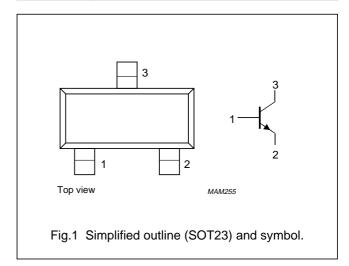
#### Note

\* = p : Made in Hong Kong.
 \* = t : Made in Malaysia.

\* = W : Made in China.

### **PINNING**

PIN	DESCRIPTION	
1	base	
2	emitter	
3	collector	



## **ORDERING INFORMATION**

TYPE	PACKAGE				
NUMBER	NAME	NAME DESCRIPTION VERSION			
PMBTA42	_	plastic surface mounted package; 3 leads SOT23			

## **LIMITING VALUES**

In accordance with the Absolute Maximum Rating System (IEC 60134).

SYMBOL	PARAMETER	CONDITIONS	MIN.	MAX.	UNIT
V <sub>CBO</sub>	collector-base voltage	open emitter	_	300	V
V <sub>CEO</sub>	collector-emitter voltage	open base	_	300	V
V <sub>EBO</sub>	emitter-base voltage	open collector	_	6	V
I <sub>C</sub>	collector current (DC)		_	100	mA
I <sub>CM</sub>	peak collector current		_	200	mA
I <sub>BM</sub>	peak base current		_	100	mA
P <sub>tot</sub>	total power dissipation	T <sub>amb</sub> ≤ 25 °C; note 1	_	250	mW
T <sub>stg</sub>	storage temperature		-65	+150	°C
Tj	junction temperature		_	150	°C
T <sub>amb</sub>	operating ambient temperature		-65	+150	°C

## Note

1. Transistor mounted on an FR4 printed-circuit board.

2004 Jan 22 2

Philips Semiconductors Product specification

# NPN high-voltage transistor

PMBTA42

# THERMAL CHARACTERISTICS

SYMBOL	PARAMETER	CONDITIONS	VALUE	UNIT
R <sub>th(j-a)</sub>	thermal resistance from junction to ambient	note 1	500	K/W

## Note

1. Transistor mounted on an FR4 printed-circuit board.

# **CHARACTERISTICS**

 $T_{amb}$  = 25 °C unless otherwise specified.

SYMBOL	PARAMETER	CONDITIONS	MIN.	MAX.	UNIT
I <sub>CBO</sub>	collector cut-off current	I <sub>E</sub> = 0; V <sub>CB</sub> = 200 V	_	100	nA
I <sub>EBO</sub>	emitter cut-off current	I <sub>C</sub> = 0; V <sub>EB</sub> = 6 V	_	100	nA
h <sub>FE</sub>	DC current gain	V <sub>CE</sub> = 10 V			
		I <sub>C</sub> = 1 mA	25	_	
		I <sub>C</sub> = 10 mA	40	_	
		I <sub>C</sub> = 30 mA	40	_	
V <sub>CEsat</sub>	collector-emitter saturation voltage	I <sub>C</sub> = 20 mA; I <sub>B</sub> = 2 mA	_	500	mV
V <sub>BEsat</sub>	base-emitter saturation voltage	I <sub>C</sub> = 20 mA; I <sub>B</sub> = 2 mA	_	900	mV
C <sub>re</sub>	feedback capacitance	I <sub>C</sub> = I <sub>c</sub> = 0; V <sub>CB</sub> = 20 V; f = 1 MHz	_	3	pF
f <sub>T</sub>	transition frequency	I <sub>C</sub> = 10 mA; V <sub>CE</sub> = 20 V; f = 100 MHz	50	_	MHz

2004 Jan 22 3

Philips Semiconductors Product specification

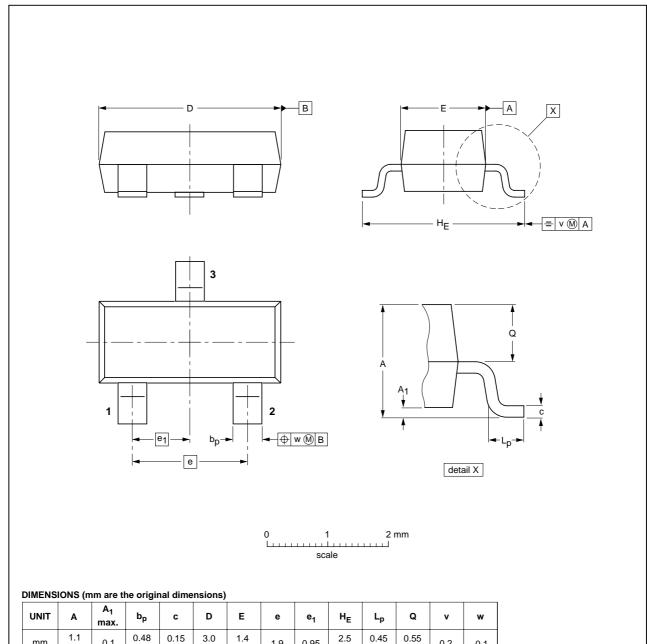
# NPN high-voltage transistor

PMBTA42

# **PACKAGE OUTLINE**

# Plastic surface mounted package; 3 leads

SOT23



REFERENCES			EUROPEAN	ISSUE DATE	
IEC	JEDEC	EIAJ		PROJECTION	ISSUE DATE
	TO-236AB				<del>-97-02-28</del> 99-09-13
	IEC	IEC JEDEC	IEC JEDEC EIAJ	IEC JEDEC EIAJ	IEC JEDEC EIAJ PROJECTION

0.95

1.9

0.2

0.1

2004 Jan 22 4

0.9

Philips Semiconductors Product specification

# NPN high-voltage transistor

PMBTA42

#### **DATA SHEET STATUS**

LEVEL	DATA SHEET STATUS <sup>(1)</sup>	PRODUCT STATUS(2)(3)	DEFINITION
I	Objective data	Development	This data sheet contains data from the objective specification for product development. Philips Semiconductors reserves the right to change the specification in any manner without notice.
II	Preliminary data	Qualification	This data sheet contains data from the preliminary specification. Supplementary data will be published at a later date. Philips Semiconductors reserves the right to change the specification without notice, in order to improve the design and supply the best possible product.
III	Product data	Production	This data sheet contains data from the product specification. Philips Semiconductors reserves the right to make changes at any time in order to improve the design, manufacturing and supply. Relevant changes will be communicated via a Customer Product/Process Change Notification (CPCN).

#### **Notes**

- 1. Please consult the most recently issued data sheet before initiating or completing a design.
- 2. The product status of the device(s) described in this data sheet may have changed since this data sheet was published. The latest information is available on the Internet at URL http://www.semiconductors.philips.com.
- 3. For data sheets describing multiple type numbers, the highest-level product status determines the data sheet status.

#### **DEFINITIONS**

**Short-form specification** — The data in a short-form specification is extracted from a full data sheet with the same type number and title. For detailed information see the relevant data sheet or data handbook.

Limiting values definition — Limiting values given are in accordance with the Absolute Maximum Rating System (IEC 60134). Stress above one or more of the limiting values may cause permanent damage to the device. These are stress ratings only and operation of the device at these or at any other conditions above those given in the Characteristics sections of the specification is not implied. Exposure to limiting values for extended periods may affect device reliability.

**Application information** — Applications that are described herein for any of these products are for illustrative purposes only. Philips Semiconductors make no representation or warranty that such applications will be suitable for the specified use without further testing or modification.

#### **DISCLAIMERS**

Life support applications — These products are not designed for use in life support appliances, devices, or systems where malfunction of these products can reasonably be expected to result in personal injury. Philips Semiconductors customers using or selling these products for use in such applications do so at their own risk and agree to fully indemnify Philips Semiconductors for any damages resulting from such application.

Right to make changes — Philips Semiconductors reserves the right to make changes in the products - including circuits, standard cells, and/or software - described or contained herein in order to improve design and/or performance. When the product is in full production (status 'Production'), relevant changes will be communicated via a Customer Product/Process Change Notification (CPCN). Philips Semiconductors assumes no responsibility or liability for the use of any of these products, conveys no licence or title under any patent, copyright, or mask work right to these products, and makes no representations or warranties that these products are free from patent, copyright, or mask work right infringement, unless otherwise specified.

2004 Jan 22 5

# Philips Semiconductors – a worldwide company

#### **Contact information**

For additional information please visit http://www.semiconductors.philips.com. Fax: +31 40 27 24825 For sales offices addresses send e-mail to: sales.addresses@www.semiconductors.philips.com.

© Koninklijke Philips Electronics N.V. 2004

SCA76

All rights are reserved. Reproduction in whole or in part is prohibited without the prior written consent of the copyright owner.

The information presented in this document does not form part of any quotation or contract, is believed to be accurate and reliable and may be changed without notice. No liability will be accepted by the publisher for any consequence of its use. Publication thereof does not convey nor imply any license under patent- or other industrial or intellectual property rights.

Printed in The Netherlands

R75/04/pp6

Date of release: 2004 Jan 22

Document order number: 9397 750 12523

Let's make things better.

Philips Semiconductors



